

Aditya Vision Limited

आदित्य विजन आदित्य विजन

CIN: L32109BR1999PLC008783 | GSTIN: 10AAECA0801E1ZS A 35E Listed Company

Date-July 29, 2024

BSE Limited

Phiroze Jeejeebhoy Towers **Dalal Street** Mumbai-400 001

SCRIP Code: 540205

Sub:- Submission of Investor Presentation

Dear Sir(s)

With reference to the above captioned subject, please find attached herewith Investor Presentation for the quarter ended June 30, 2024.

This is for your information and record.

Thanking you

Yours faithfully

For Aditya Vision Limited

AKANKSHA Digitally signed by AKANKSHA ARYA Date: 2024 07 29 **ARYA** 15.28.14 +05'30'

Akanksha Arya **Company Secretary**











25 Years: A legacy of Promise, Performance & Progress

Investor Presentation

July 2024



Disclaimer




This presentation and the accompanying slides (the "Presentation"), have been prepared by Aditya Vision Limited (the "Company") solely for information purposes and do not constitute any offer, recommendation, or invitation to purchase or subscribe for any securities and shall not form the basis or be relied on in connection with any contract or binding commitment whatsoever. No offering of securities of the Company will be made except by means of a statutory offering document containing detailed information about the Company.

Certain statements in this presentation concerning our future growth prospects are forward-looking statements that involve a number of risks and uncertainties that could cause actual results to differ materially from those in such forward-looking statements. The Risk and uncertainties relating to the statements include but are not limited to, risks and uncertainties regarding fiscal policy, competition, inflationary pressures, climate and general economic conditions affecting demand/supply and price conditions in domestic and international markets. The Company does not undertake to update any forward-looking statement that may be made from time to time by or on behalf of the Company.

This Presentation has been prepared by the Company based on information and data which the Company considers reliable. This Presentation may not be all-inclusive and may not contain all of the information that you may consider material. Any liability in respect of the contents of, or any omission from, this Presentation is expressly excluded. The Company does not make any promise to update/provide such a presentation along with results to be declared in the coming quarters and years.

Table of Contents







Q1FY25 FINANCIAL HIGHLIGHTS



Q1FY25: PAT Growth Surpasses Revenue Growth



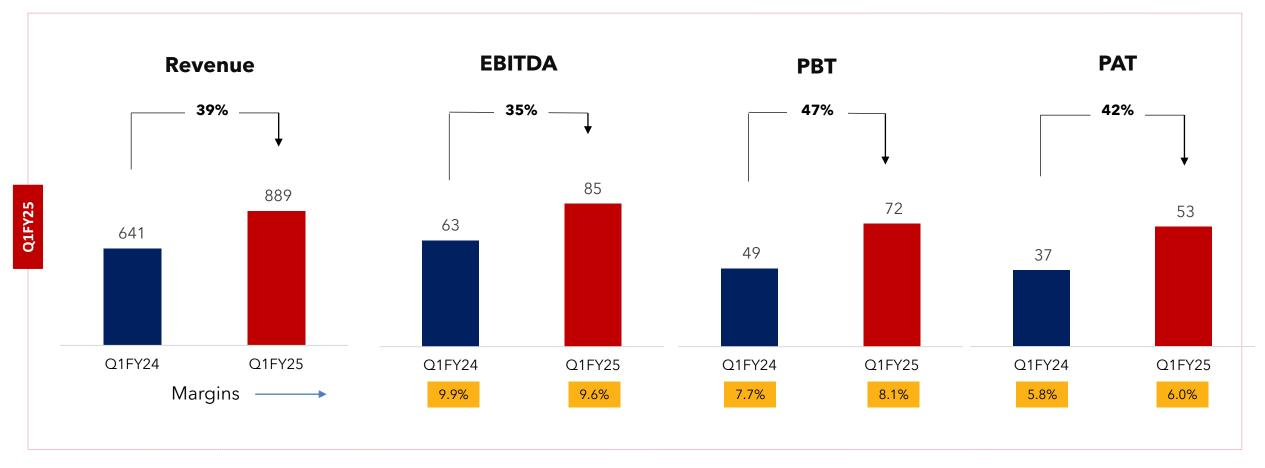


Mr Yashovardhan SinhaChairman and Managing Director

Q1FY25 Financial Performance



(Rs. in Cr)







Particulars (Rs in Cr)	Q1FY25	Q1FY24	YoY%	Q4FY24	QoQ%
Revenue from Operations	888.8	641.2	39%	375.7	137%
Total Expenditure	803.7	577.9	39%	338.0	138%
EBITDA	85.1	63.3	34%	37.7	126%
EBITDA Margin %	9.6%	9.9%		10.0%	
Depreciation	8.2	6.3	9%	7.5	9%
Profit Before Interest & Tax	76.9	57.0	35%	30.2	155%
Interest	6.8	9.0	-24%	15.9	-57%
Other Income	1.7	1.37	24%	1.8	-6%
Profit Before Tax	71.8	49.3	46%	16.1	346%
Tax	18.8	11.9	58%	8.2	129%
Net Profit	53.0	37.4	42%	7.9	571%
PAT Margin (%)	6.0%	5.8%		2.1%	
Diluted Earnings Per Share (Rs)	41.07	31.11		5.64	%

FY24 Snapshot



2x Topline in 2 years

Nearly doubled its topline in just 2 years

Strong Inroads in UP in a short span

Started expanding in UP in Q4FY23; now present in **14 districts**

Celebrating 25 years

Declared an interim dividend of Rs. 5.10 per share on the completion of 25 years of operations

100+ Stores in Bihar

Strong Brand Patronage - Crossed 100 stores in Bihar

Fund Raise from Marquee Investor

Successfully raised growth capital from one of the World's largest FII - Capital Group

Inclusive Growth

Widely awarded ESOP to employees from cashiers & storekeepers to senior management team

Key Highlights...



Revenue exceeded the Guidance, up 32% YoY



PAT grew by 20% in FY24 as compared to FY23



Opened 1.5x more stores compared to FY23, with 40 new stores in FY24



FY24 ASP up 1.6x FY20 ASP; underlining premiumization trend

Roadmap Ahead





Targeting to grow at 20-25% Revenue CAGR over the next 3 - 5 years



Progressing towards Central UP from Eastern UP. Business is ready to scale beyond Bihar, Jharkhand & Uttar Pradesh to adjoining states in the "Hindi Heartland" over the next 3-5 years based on "Creeping Cluster Approach"




Reinvest our Growth Capital raised and cashflows at a High ROIC to target the large opportunity in the Hindi heartland



Focus on scaling up mid and premium-priced categories thereby improving per-store economics



BUSINESS OVERVIEW



Aditya Vision at a Glance





150 Showrooms As on 30th June

4,000+ Avg store size

6,17,800 Sq Ft Retail footprint as of Q1FY25

Largest Electronic 50%+ Mkt Share Retailer

in Jharkhand

100% Retail

Sales

10,000+ Products sold at our

Outlets

100+

In Bihar as per Crisil Report

Long Term Relationships with OEMs

1st Consumer Electronics Retailer

To be listed

2016

Listed on BSE

Rs 282 cr

First fund raise after IPO in FY24. Rs.5.8 crore raised during IPO



Refrigerators











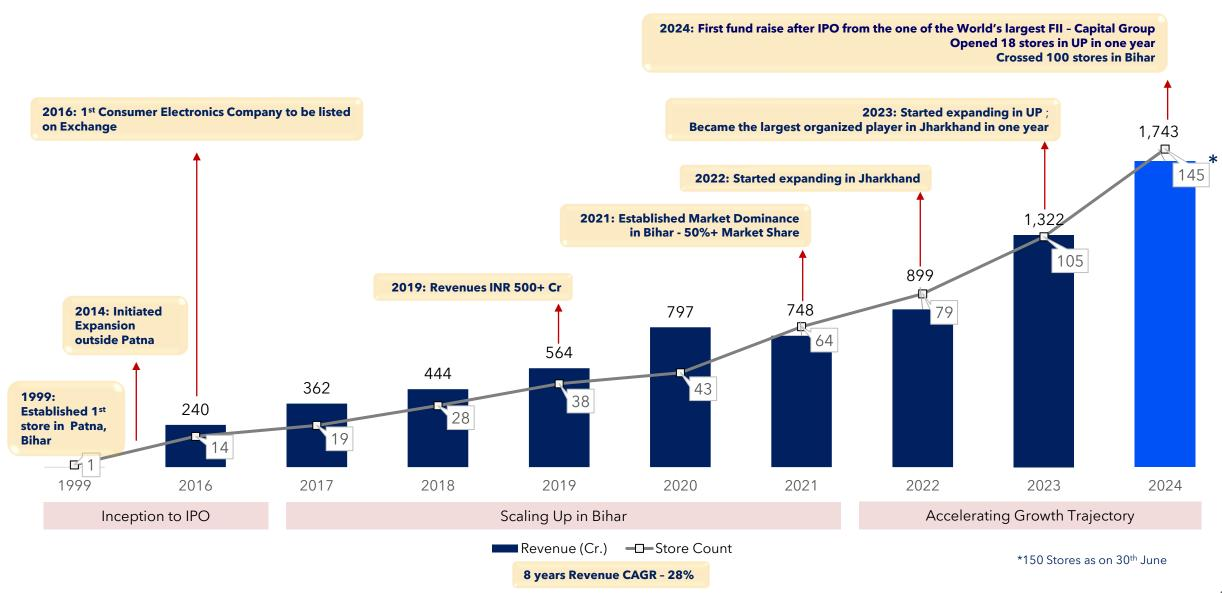


Mobile **Phones &** Chimneys **Tablets**



25 years of Aditya Vision - Sambandh Bharose ka





Our 5 Driving Principles





Customer-centric approach based on providing Best Range, Lowest Price, Fast Installation and Great After Sales Service



Large Supplier base (Brands) selling their products at Scale



Scaling up business to pass on better prices to customers and create a relationship of a lifetime "Sambandh bharose ka"



Prudent Capital
Allocation with
Strong Corporate
Governance &
Growth for all
Stakeholders



Building a peoplecentric culture within a technology-driven business, supported by Customer-centric Approach.

Unique Business Model



OEM Supply

- 85% Direct OEM Supply leading to higher margins
- 15% Distributors/C&F Agents
- Long-term relationships with 100+ brands
- No private labels

Expanding Footprint

- Bihar 105 stores
- Jharkhand 25 stores
- Uttar Pradesh 20 stores



Customer Service

- Aditya Seva One-stop solution for after-sales services.
- Aditya Suraksha Allows customers to enjoy an extended warranty
- Customer Loyalty Reward Program -Buy & Win since 2012

Strong Financial Management

- Net debt free balance sheet
- Operates on a cash-and-carry model
- Efficient inventory management and high cash reserves

Store Unit Economics At A Glance



Rs 60-70 lacs

Average Capex per Store

150 (as on 30th June)
Outlets in Bihar + Jharkhand + UP

13-15%

Gross Margin Range

Rs 2.25 - 2.50 cr

Average Working Capital per Store

6 - 8 months

Average Store Level Break Even

3 years

Payback Period

Rs 1.20+ cr_(in FY24)

Productivity Per Employee

Rs 45,000+

Revenue Per Sq Ft for FY24*

Rs ~2,100

Average PBT per Sq Ft for FY24**

^{**}PBT is Calculated on Average of Opening & Closing Square Feet for FY24

^{*}For calculation of revenue per square feet, we have considered net revenue of stores operational for atleast 12 months as of March 31, 2024.

Business Economics



(% of Sales)	FY20	FY21	FY22	FY23	FY24
Gross Margin (%)	11%	12%	16%	16%	16%
Employee Cost	3%	3%	3%	3%	3%
Rent*	1%	2%	2%	2%	2%
Advertisement & Publicity	1%	1%	1%	1%	1%
Hospitality	0.1%	0.1%	0.5%	0.4%	0.3%
Electricity & Power Cost	1%	0%	1%	1%	1%
Misc Other Expenses	1%	1%	1%	1%	1%
Expenses as a % of Revenue	8%	7%	9%	8%	8%

Strategic Focus on Hindi Heartland Region





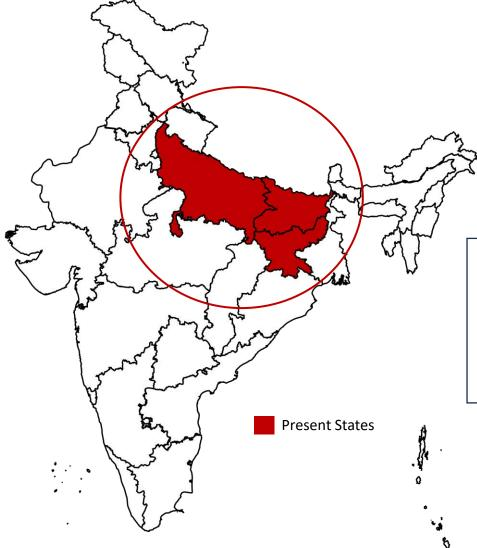
(Present in all 38 districts)

JHARKHAND - 25 STORES

(20 Districts Covered out of 24 Districts)

UTTAR PRADESH - 20 STORES

(14 Districts Covered out of 75 Districts)



People living in Bihar, Jharkhand & UP constitute 30% of India's Population

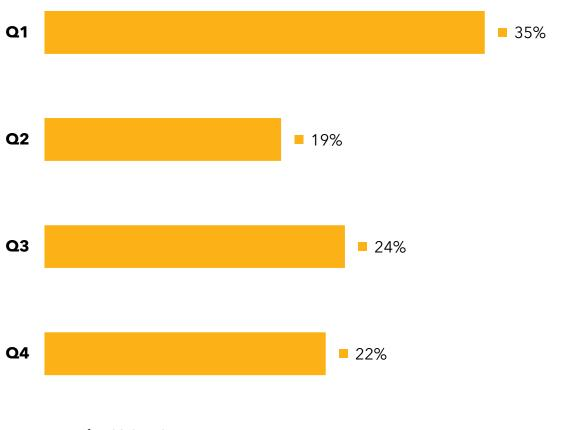
- Estimated Population of Bihar: 13 crores
- Estimated Population of UP: 24 Crores
- Estimated Population of Jharkhand: 4 Crores

Zero Store Closure since Inception

Revenue Seasonality of the Business



Quarterly Share of Revenue(%)



Weaker Quarter owing to Monsoon + Shraadh months

Festive Season with attractive Brand Offers

Marriage Season + Pre summer sales + End of year sales by brands

Peak Summer Season + Marriage Season + Strong Demand for Cooling Products + Major Stocking up prior to this quarter

^{*}Average of FY23 & FY24

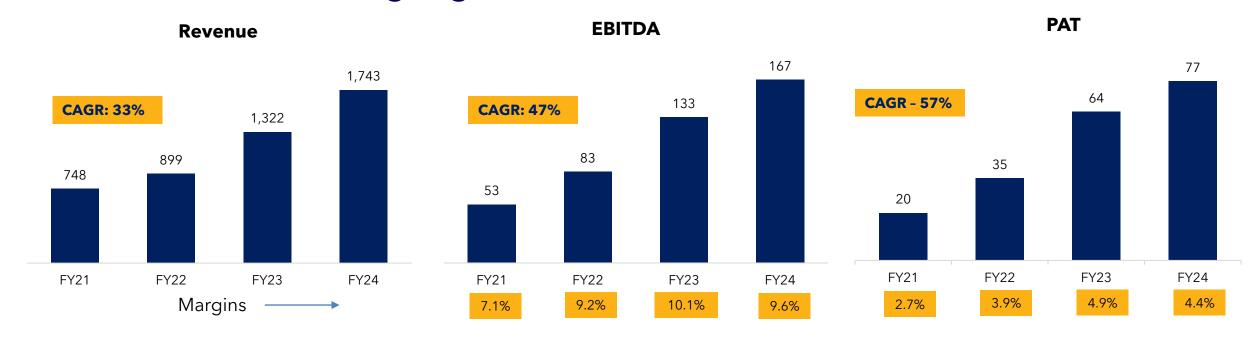


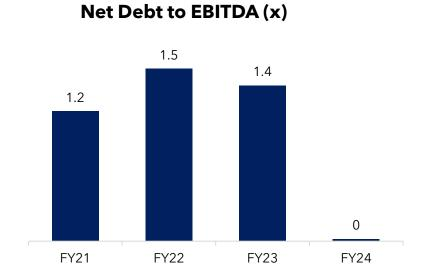
HISTORICAL PERFORMANCE

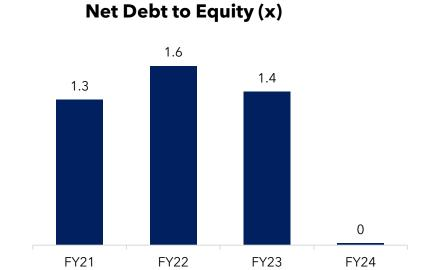


Historical Financial Highlights





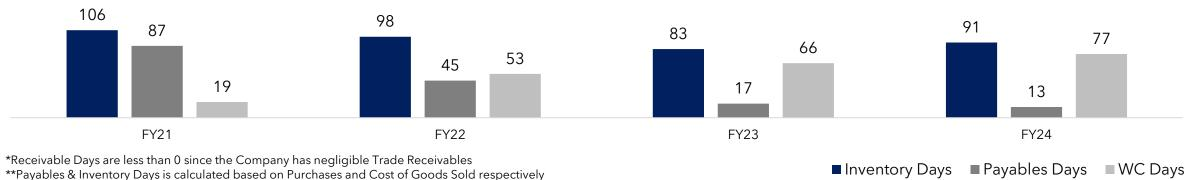




Historical Financials and Operational Performance

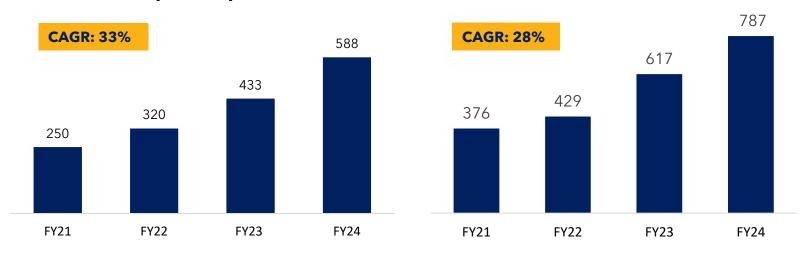


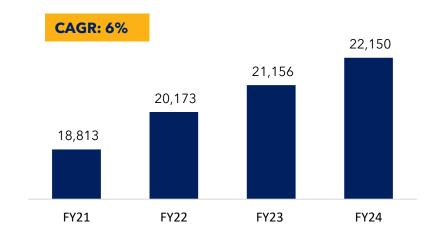
Working Capital Days*



Bill Cuts (000 in Nos.)

Average Selling Price (Rs.)





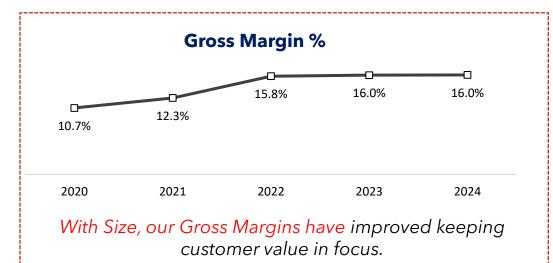
Retail Footprint (Sq ft in 000)

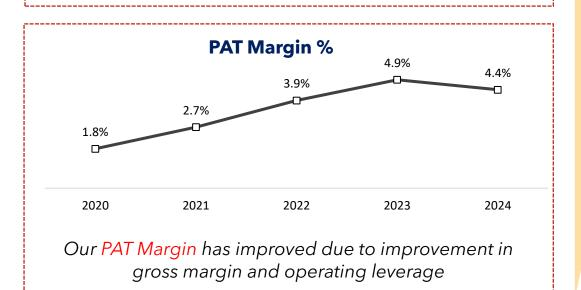
^{**}FY21 & FY22 were Pandemic years

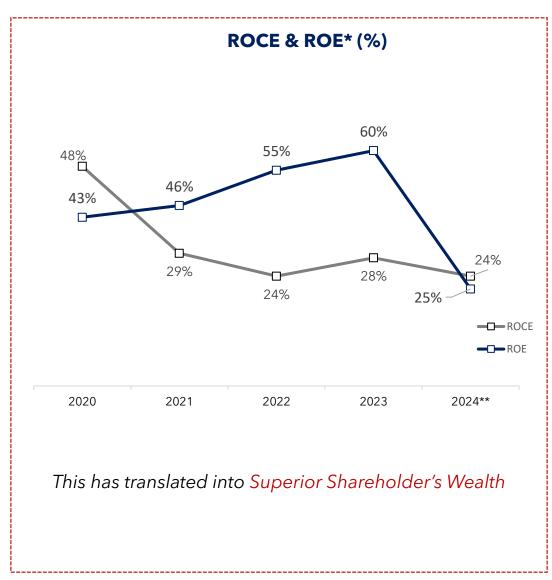
Focussed on Growth

आदित्य विजन

High Growth Trajectory while maintaining Return Ratios







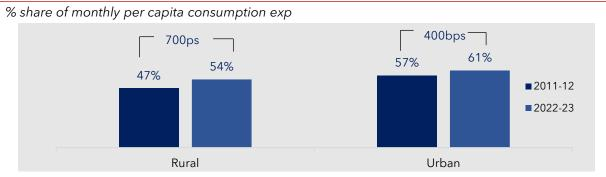


Industry Overview

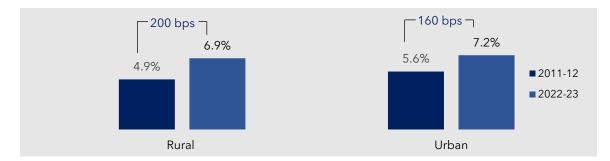


Powering India's Retail Surge: Driving Consumer Spending Growth

Shift in Consumption Pattern towards Non-Food Categories



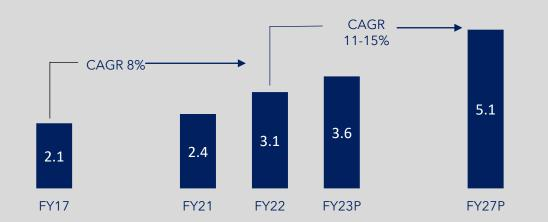
Resulting in increased spending on consumer durables



- ✓ National Sample Survey recently released Household Consumption Expenditure Survey 2023 highlighting increased spending towards consumer durables
- ✓ Increasing financing options and no cost EMIs helping to boost consumption
- ✓ Rising temperatures to have a significant impact on the growth of the consumer durables market, particularly the room Acs and Refrigerators
- Increasing smart appliances adoption in youths and urban areas supporting premiumization



Consumer Durables Market Growth (Rs Trn)



Global Consumer Durables Market Penetration (CY22 - Market Size - \$555 bn)

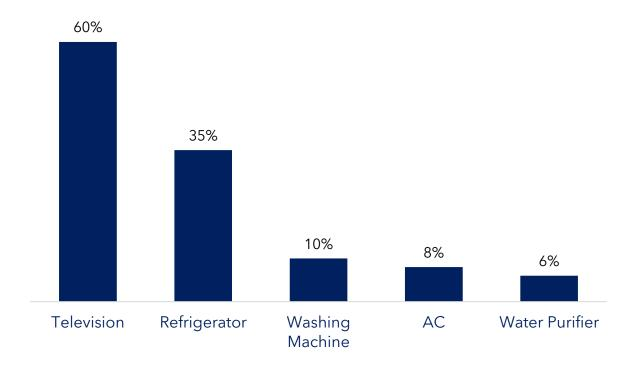
India stands at only 3% as compared to Global Penetration



Source: F&S, CRISIL Research, MoSPI

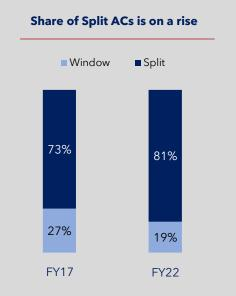
Low Penetration and Rising premiumization is in favor for AVL

Penetration in India (%)

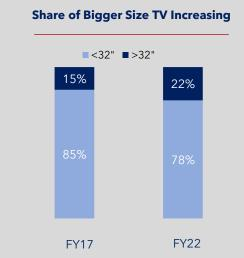


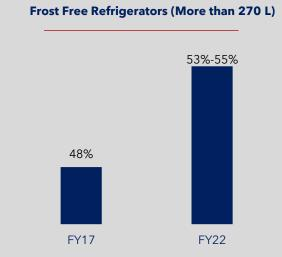
- ✓ Premium products are associated with quality, and physical stores help enhancing the perception of a brand by providing a tangible, luxurious environment
- Personalized and high-touch customer experience that brick-and-mortar stores excel at providing
- ✓ Good after sale service plays a major role while buying a high ticket item

आदित्य विजन





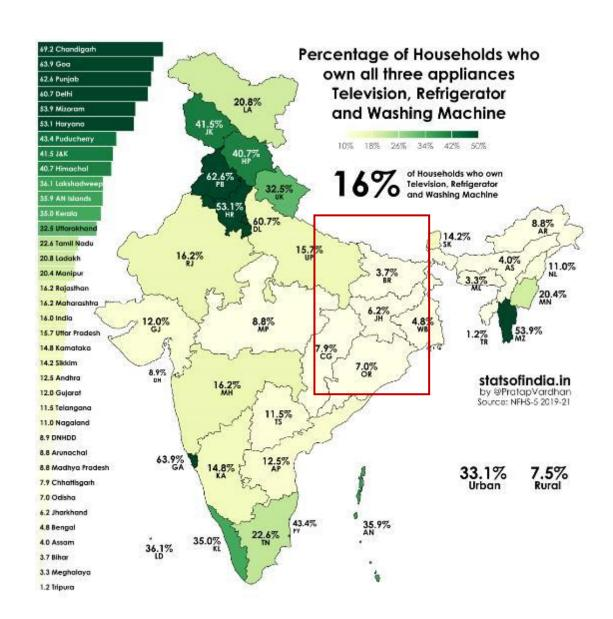


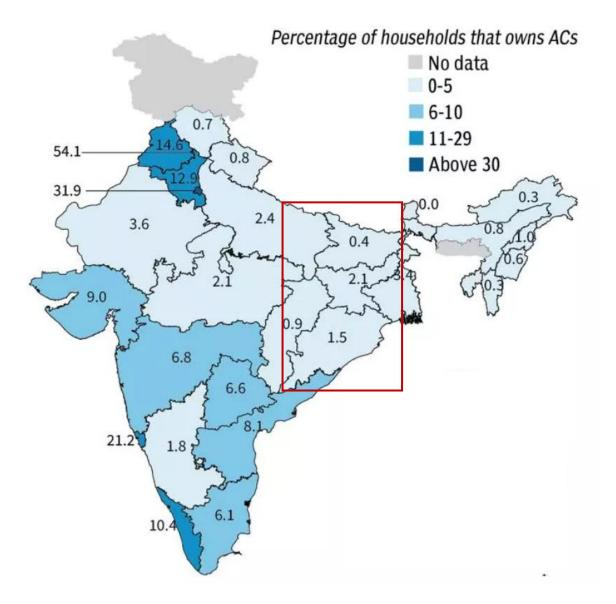


Source: CRISIL Research, Technopak report

Market Penetration & Opportunity in Hindi Heartland

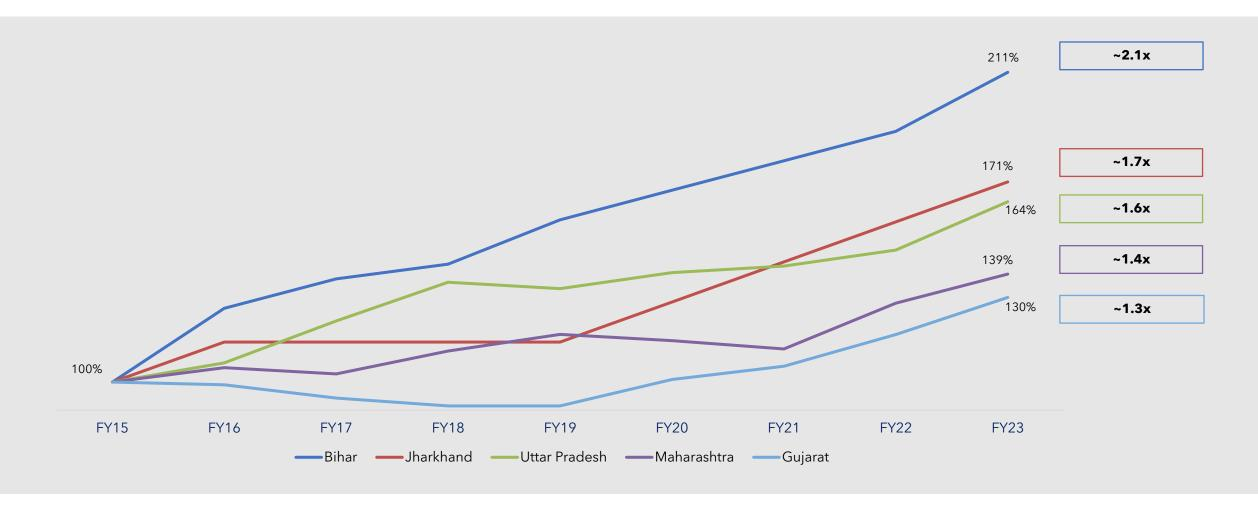












Source: Central Electricity Authority, MoSPI

^{*}The starting point for all the states has been indexed to 100%

Hindi Heartland-Engine for Aditya Vision's

Sustainable Growth

India's 3rd largest economy - 8% contribution to National GDP

Breached \$1000 GDP per capita mark in FY24



Ranked 11th in India in terms of FDI inflows

Ranked 7th in the total credit outstanding in FY23 ows 12th in FY17

Big positive for serval sectors including Consumer Durables Industry

UP's High Aspirations:

- Targeting to reach \$1 trillion economy by 2027.
- Steadily moving from Agri-focused state to Manufacturing hub
- 4th largest contributor to GST collections Overtook Tamil Nadu by recording a 19% rise in tax revenues in April'24
- **Installed power capacity doubled** to 29GW (FY14-22); electricity consumption rose >50% to 143bn units (FY15-23).



Attractive economics of Bihar and Jharkhand

Bihar is 9% of India's Population at 13.07cr; second largest in India population wise

In the recent Union Budget, govt announced Rs 58,900cr allocation for Bihar's development focusing on infrastructure

Bihar's per capita income increased to Rs 54,383 during 2022-23 from Rs 47,770 in 2021-22

Jharkhand's per capita income increased from Rs 71,071 in 2020-21 to Rs 78,660 in 2021-22.

Source: Annual Report, Industry Data

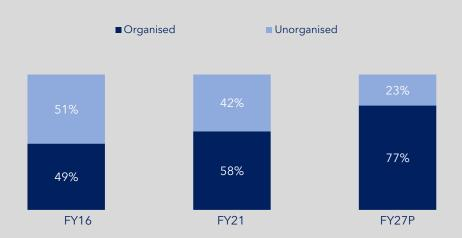
Shift from Unorganised to Organised: Aditya Vision is well Positioned to benefit



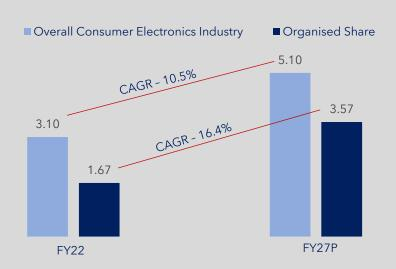
- Established
 reputation and
 reliability influence
 customers
 preferences
- Deeper and Strong relations with OEMs ensures low cost purchasing and higher margins
- Diverse and latest Product offering ensures strong footfall



Rapid Shift from Overall Un-Organised to Organised sector in Indian Consumer's Durable Industry



Organised Sector to Grow Faster than Overall Consumer Electronics Retail Industry (Rs Trn)



29



APPENDIX



















































































Our Consumer Finance Partners



HDB FINANCIAL SERVICES











~41% Sales Financed in FY24

Board of Directors





Yashovardhan Sinha Chairman & Managing Director

- ✓ Promoter, Chairman and Managing Director
- √Has a wealth of experience in Consumer Electronics Retail and Banking.
- ✓ Responsible for the overall growth and advancement of the venture as well as key decisions
- ✓Member of the Board since 31st March 2009 and Managing Director since 16th May 2016.



Nishant Prabhakar

- ✓ Promoter and Whole-time Director with 19+ years of experience in Consumer Electronics Retail.
- ✓ Responsible for operations of the Company and expanding the consumer electronics product base.
- ✓ Board Member since 1st April 2005 and Whole Time Director since 22nd September 2016.



Yosham Vardhan
Whole Time Director

- ✓ Promoter and Whole-time Director
- ✓ Responsible for developing and executing the company's business strategy as well as Investor Relations
- ✓ 9+ years of experience as a cross border lawyer in leading law firms advising on Mergers & Acquisitions and Private Equity transactions



Sunita SinhaNon-Executive Director

- ✓ Founder, Promoter and Non-Executive Director
- ✓ Responsible for day to day operations and managing customer relationship
- ✓ Member of the Board since incorporation of the Company

Independent Directors





Ravinder Zutshi
Independent Director

√45+ years of experience in the Indian Consumer Durables and Electronics Industry.

✓ Worked with LG Electronics India Pvt. Ltd. & with Havells India Limited; Superannuated after 19 yrs from Samsung India Pvt Ltd



Nusrat Syed Hassan
Independent Director

✓ Managing Director at
Dentons Link Legal, leading
international law firm
✓ 3 decades of experience as
a practicing Corporate
Lawyer in Cross-border
transactions and Dispute
Resolution



Apeksha Agiwal Independent Director

✓ Highly qualified professional & Member of the ICAI; Is in whole time practice at Agiwal & Company since 2014

✓Works in corporate and non-corporate Direct & Indirect Tax, Financial Management & Bank Audits



Atul SinhaIndependent Director

√35+ years at UCO Bank in various capacities including General Manager and various other capacities across the country

✓ Worked as Chief Vigilance Officer for National Housing Bank, IFCI Ltd. & Oriental Bank of Commerce



Rahul Kumar Independent Director

✓ Qualified professional having CS and LLB degrees ✓ Advise management on corporate issues with respect to the Companies Act, SEBI (LODR), SEBI (SAST), and Foreign Exchange Management Act

In-Store Photo Gallery















Thank You





For further information, please get in touch with:

Aditya Vision Ltd. Ms. Akanksha Arya-Company Secretary

Tel: +91-612-2520854 | Email: cs@adityavision.in

www.adityavision.in

Investor Relations Contact:

Monali Jain - Research Analyst

Tel: +91-8078675682

Email: monali@goindiaadvisors.com

Sheetal Khanduja - Head, Strategy & IR

Tel: +91-976-9364166

Email: sheetal@goindiaadvisors.com

www.goindiaadvisors.com